

Sink - CL.1

Lavatory spout, deck-mounted without drain - polished chrome

Article number: 13 714 705-00

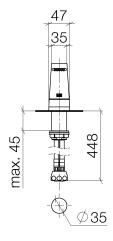
- 6-1/4" Projection
- Rigid spout
- Rectangular aerator with 40 individual streams
- Total height 4-1/4"
- Height to aerator/spout outlet 3-3/4"
- 1-3/8" hole diameter
- 1/2" connection
- Water flow rate limited to max. 1.1 gpm
- lead-free
- Fittings group in compliance with DIN 4109: 1

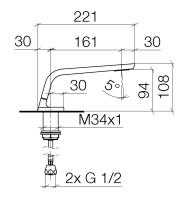




polished chrome

Dimensional drawing





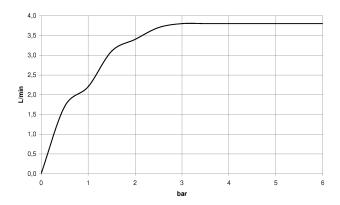


Sink - CL.1

Lavatory spout, deck-mounted without drain - polished chrome

Article number: 13 714 705-00

Flow rate chart





Sink - CL.1

Lavatory spout, deck-mounted without drain - polished chrome

Article number: 13 714 705-00

Other surface finishes







Dark Platinum matte 13 714 705-99

More custom finish options are available via special production (xTra Service). Please see our finish matrix for availability and pricing or contact a Dornbracht representative.

Spare parts list



Number	Item Number	Designation	Number of units
			•